Additel Link

1. Overview

Addited Link is a software for controlling Addited products and running applications. Supported by cloud services, the app interacts with Addited products via the Bluetooth on your mobile phone or via your network, to remotely monitor, control, and download data. It also provides many software applications and product services, making many traditional calibration tests more simple, efficient and digitized.

2. Features

- Remote control of Additel products
- Download device's internal data
- Data recording for digital pressure gauges
- Abundant software applications and product services
- Calibration Toolkit included
- Unit converter
- Tools for generating probe calibration coefficient
- Simple user interface
- Sharing and interaction

3. Details

Payment Policy

The Additel Link APP is free, with a paid version coming in the future.

Accounts

For the first time of use, you need to register a Link account by email.

Joining A Comany

The Company is the core organizational structure in "Addited Link". If you are the leader of a company or team, you can create a company after logging in and invite colleagues to join the company.

Being an administrator allows you to maintain company information, manage departments, invite members, and add other administrators.

Each account is only allowed to create one company, but can also join multiple companies. You can easily switch or join other company in the "My Company" section of the app.

Accounts and Devices are associated with a company, and data between separate companies is completely isolated.

Adding A Device

Before accessing the device for the first time, you need to click Scan or Add Device to add the device to the company.

For devices that support ACloud services, open "Settings" -> "ACloud Services" on the device, and use Link app to scan the QR code shown on the device to complete adding it to your company.

For new pressure gauges, scan the QR code on the back of the gauge to add the device to the company.

You can also add devices from the app. When a user clicks "Add Device", the app can search for all nearby devices that support Bluetooth, and the user can manually select and add devices of their choice.

Devices are added to the entire company by default. You can specify a department to add devices to instead, if you would like. Colleagues in the same department will have access to that device, but colleagues in other departments will not have access.

Looking at a Device's Page

When the app successfully connects to a device, it will enter the device page, which usually includes the following contents:

- Status area: Displays the battery level and connection mode
- Data area: Displays real-time data, provides quick operations such as switching units, setting target values, and configuring channels
- Control area: Allows you to zero the device, lock the screen, change configuration, start or stop data logging (for pressure gauges), and perform other control functions (different instruments have different control functions)
- Application area: Displays some software applications supported by the device, such as data logging
- Device information page: Displays device model, number, device name (modifiable), firmware version, department, communication mode, product information, manual, and other details

Downloading Data

The internal data of an instrument can be downloaded to the mobile phone over Bluetooth. The Link app can view the downloaded data at any time, and then export the CSV file and share it with other applications.

Note: Currently only some devices support data download - more device support is under development.

Device Support

The following table lists the supported products and firmware versions:

Category	Model	Bluetooth	Cloud	Minimum compatible firmware version	Recommended Firmware version
Digital Pressure Gauges	Additel680A/680P/601Ex			4.0.01.03	>=4.0.02.09
	Additel685			2.0.2.15	>=2.0.5.0
	Additel681A			3.0.01.13	>=3.0.01.15
	Additel686			0.0.4.14	>=1.0.0.47
Pressure Calibrators	Additel673		$\sqrt{}$	0.0.4.14	>=1.0.0.47
	Additel761A	$\sqrt{}$	$\sqrt{}$	1.0.0.14	>=1.0.0.59
	Additel762			1.1.0.21	>=1.1.0.53
	Additel760	$\sqrt{}$		1.0.1.50	>=1.0.1.50
	Additel273Ex			0.33.28.2	>=1.0.2.6
Dry Well Calibrator	Additel875(155/350/660)		$\sqrt{}$	1.0.2.9	>=1.0.2.35
	Additel878(160/420/700)	$\sqrt{}$		0.0.1.1	>=1.0.0.29
Thermocouple Calibration Furnace	Additel87X(1210)			0.0.1.7	>=1.0.0.43
	ConST683A			0.0.1.18	>=1.0.0.10
Reference Thermometer Readout	Additel286		$\sqrt{}$	1.0.0.33	>=1.0.0.95
	Additel282	$\sqrt{}$		0.0.0.28	>=0.0.0.39
Process Calibrators	Additel226/227			0.0.0.40	>=1.0.1.10
	Additel226Ex/227Ex	$\sqrt{}$		0.33.28.2	>=1.0.2.3
Data Acquisition	Additel 260Ex	$\sqrt{}$		0.33.28.2	>=1.0.2.6

Notes:

- 1. It is recommended to upgrade your device's firmware version to at least the version recommended in the table above (to obtain the best app experience).
- 2. If the firmware version of your device is lower than the recommended version, the app only allows viewing of real-time data.

Software Applications

The application column provides Device Data, Toolbox, Parameter Copier, and more. Subsequent app versions will continue to enrich the application and provide you with more valuable software applications.

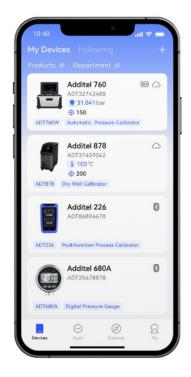
Product Services

This allows you to easily browse product information, product video, and product materials. You can also quickly search and view device datasheets and manuals.

Sharing and Interaction

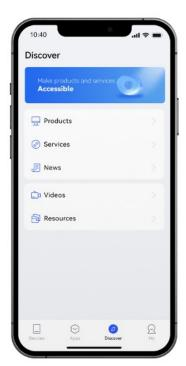
The sharing interface of the app and mobile phone operating system is seamlessly integrated, allowing you to invite members, share downloaded data, share product information, and share product links.

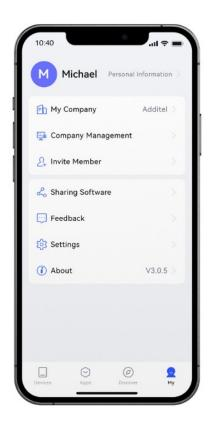
5. Pictures











6. Resources

No changes required for the new app.